			Holida	ys Homework	for Class –	3rd - 2018-	-19			
ENG	LISH:									
Q:1.		age cursiv	ve writing in a f	four lined noteboo	ok daily.					
Q:2.	Read I	English ne	wspaper and lis	sten to English ne	ws daily.					
Q:3.	Visit o	Visit one of the following places along with your family.								
	(i)									
	(ii)	) A zoo								
	(iii)	(iii) A children's park								
	Write	Write atleast 8 to 10 sentences about your visit. Also click photograph along with your family there and paste it								
	alongs	alongside to make it more interesting.								
Q:4.	Draw	or paste yo	our favourite ca	rtoon character a	nd write atleast	8 sentences ab	out it.			
Q:5.	Revise	all whate	ver done in the	class properly.						
Q:6.			_	-		•		se' of your Course		
	Book.	Pick out 1	0 difficult wor	ds from each char	oter and write the	heir meanings a	and frame sente	ences.		
Q:7.	Compl	lete Praction	ce 3 and 4 of Pr	ractice Book – 3.						
				WOR	RK SHEETS					
Q:1.	Rewrit	te the word	ds in alphabetic	al order.						
	(i)	Sun, C	Clouds, Rain	, Earth, Moo	on	_,, _	,	_,		
	(ii)	Berries,	Bananas,	Bells, Bangles		_,, _	,	_		
	(iii)	Horse,	Cat, Deer,	Donkey, Co	w	_,, _	,	_,		
	(iv)	Hair,	Nose, Neck,	Arms, Legs		_,, _	,	_,		
Q:2.	Colou	r masculin	e gender blue,	feminine gender	_	ender green and	-	with yellow.		
		rose		book	father		girl			
		duck		water	child		husband			
		lion		cow	baby		bat			
0.2	F:11 1	teacher		nephew	table		single			
Q:3.	FIII IN	Fill in the blanks with suitable collective nouns give in the box:-								
	bu	ndle	library	swarm	team	crowd	army			
	(i)	(i) A of books.								
	(ii)	(ii) A of people.								
	(iii)									
	(iv)									
	(v)		of solo							
		(vi) Aof bees.								
Q:4.	Rearra (i)	Rearrange these groups of words to form meaningful sentences.  (i) the / boys / playing / cricket / are								
		(ii) this / cakes / delicious / bakery / sells								
	(iii)	·								
	(iv)	•								
	(v)									
	(vi)	raining / is / it / today								
	(vii)	all / home / children / the / gone / have								
	(viii)									
Q:5.	` ,	•	•	oital letters and p	inctuation mark	cs(.,?,!)				

what is the teacher teaching

(a)

 $Holidays\ Homework\ for\ Class-3rd-2018-19$ 

	(b)	i am late today	<b></b>						
	(c)	radha helps her mother in cooking							
	(d) what a wonderful picture it is								
Q:6.	Write	two proper nouns for each of the fo	ollowing:-						
	(a)	Place		<del></del>					
	(b)	River		<del> </del>					
	(c)	Persons		<del> </del>					
	(d)	Days		<del> </del>					
	(e)	Planets		<del></del>					
Q:7.	Fill in the blanks with correct words from the bracket.								
	(a)	Keep these two (ba							
	(b)	There are 12 (cup		e table.					
	(c)	One (vase / vases	) is broken.						
	(d)	I lost a (pencil / p	encils) in the	school.					
	(e)	The bird laid two	(egg/eggs).						
Q:8.	Fill in the blanks using suitable personal pronoun.								
	(a)	go to school daily.							
	(b)	Tell not to go near t	he river.						
	(c)	can sing well.							
	(d)	Where were yeste	erday, boys.						
	(e)								
Q:9.	Under	line the adjectives in the following	sentences.						
	(i)	The little child sat on the colorful	l mat.						
	(ii)	The angry dog barked loudly.							
	(iii)								
	(iv)								
	(v)								
	(vi)								
Q:10.	Fill in	the blanks with adjectives from the	e box.						
Q:10.	cold	, thirsty, sweet, big, heavy, c	unning, narro	ow					
	(a)	Fox is a very anima	al.						
	(b)	She wants a glass of	milk.						
	(c)	The water in the cup is	·						
	(d)	The boy could pick		box.					
	(e)	The street is and da	ark.						
	(f)	The crow drank wa	ater from the _		_ jug.				
Q:11.	Match	the adjectives with the nouns.							
		Adjectives		Nouns					
	(i)	Blue	(a)	Crowd					
	(ii)	Green	(b)	Food					
	(iii)	Heavy	(c)	Grass					
	(iv)	Noisy	(d)	Monkey					
	(v)	Playful	(e)	Sea					
	(vi)	Spicy	(f)	Stone					
Q:12.		line all the pronouns in theses sente	` '						
_	(i)	Sheetal, Sid and I are best friends		ether.					


Holidays Homework for Class – 3rd – 2018-19

- ·
  - (ii) They are singing songs.
  - (iii) Those are kabir's books. He doesn't want anyone to read them.
  - (iv) Isha is very active girl. She always stands first in the class.
  - (v) "Mother, please don't scold us. We are very sorry."
- Q:13. Look at the picture and write what is happening with the help of hints given in the box.



play chirp shine tall trees walk boy playing the flute

Q:14. Look at the pictures carefully and complete the story by filling the blanks with the words given in the box.



A dog (1) \_\_\_\_\_ a bone in his mouth. He (2) \_\_\_\_\_ a bridge. He sees his (3) \_\_\_\_ in the river. He \_\_\_\_ it is another dog with a bone. He wants the bone that the other dog is carrying. So, he (5) \_\_\_\_ but as he barks the (6) \_\_\_\_ in his mouth drops into the water. The dog becomes (7) \_\_\_\_ . He learns a lesson. He should never be (8) \_\_\_\_\_.

\_\_\_\_\_

Holidays Homework for Class – 3rd – 2018-19

-----

## **HINDI**

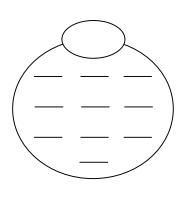
funzk & IkQ rFkk Inj dk; /dja dk; /dsfy, ,d vyx iflrdk yxk, A

- ç%- fofHkUu eks eks I s I EcfU/kr fp= viuh ikB; iqrd ij fpidk, ;A
- ç%2- vius nkur ds t Defnu ds fy, xhfVax dkMZ cuk, a v kij ml dkMZ ea, d Nkb/h l h dfork fyf[k, A
- ç%- uhpsfn, x, 'kCn ,d Vkdjh enmy> x, g\ mUgslgh LFkku ij igppkb,A

cpiu	fdrkc	d <b>j</b> lh	cLrk	jktk
ga h	cxhpk	dkj	gkFkh	l <b>a</b> nhi
feBkI	dk; y	∨kxjk	'kgj	∨kjo
e์กku	Ld <b>y</b>	C¢ki k	o <b>g</b> ko	

0;fDr @ tkuoj	oLr:	LFKu	Ню

ç% fn, x, o.kalea isloj o 0; atu NkVdj vyx&vyx fyf[k, A



vk

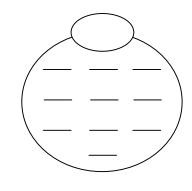
I g 'k

b y i p

v u m Å

vks d vks B

j b; ,



 $\varsigma\%$ - fn; x, leng dsfy, 'kîn fyf[k, A









Holidays Homework for Class – 3rd – 2018-19

Ç <b>%</b> -	fPk= C	lksn{kdj dkb/p	kj ifDr; kj fyf[k, A						
ç%-	i I/R <i>8.1</i> 1	tkM+ 1/dfork½;	kn did						
Ç <b>%</b> -	IKR I	a[; K 32] 33] 3/]	38] 39 dk ?kj ij ek <b>s</b> [kd okpu dj <b>a</b>						
			vki dh xjeh dh NYFV ; k vku <b>a</b> nk; d gkl						
MATE	IEMAT	 ΓICS							
•			COME A GENIUS' and do Numbers and Numeration. Page No. 24 to 29						
•		·	Page No. 41 to 44						
•		tables upto 15.							
ACTIV	VITY T	_							
1.		No. 1 to 15							
	_		ermocol with the help of small balls showing different 3-digit number. (Any two)						
2.		No. 16 onwards							
_,			lifferent countries and paste in scrapbook.						
Note:-			syllabus and the work done in class.						
			-y						
SCIEN	ICE								
Q:1.		in the difference	between how a frog and a mosquito eat their food.						
Q:2.	Write any three safety rules to be followed in the following places.								
	(i)	School	1.						
			2.						
	(;;)	Homo	3.						
	(ii)	Home	1. 2.						
			3.						
	(iii)	Playground	1.						
	(111)	Tayground	2.						
			3.						
	(iv)	Road	1						
			2.						
			3.						
Q:3.	Who am I? Guess name.								
	(i) I suck blood.								
	(ii) I eat mud.								
	(iii) I have sharp front teeth to eat seeds.								
Q:4.	(iv) I have a sticky tongue.  What would happen if eagles did not have curved claws?								
Q:5.	What would happen if eagles did not have curved claws?  Make a poster to show that we must cross the road only at zebra crossings. Write a slogan.								
Q:6.			ect some fallen leaves and flowers. Dry them in folds of old newspapers and paste ther	n					
		r scrapbook.	and public that	-					
Q:7.		wo examples ea	ch of						
-	(i)	Carnivores							
	(ii)	Animals that l							
	(iii)	Animals that s	arck their food						

Holidays Homework for Class – 3rd – 2018-19

(iv) Fuels we get from petroleum (v) Perching birds Complete the following web chart. Q:8. Things Non-living things Natural

- Complete the following pages of your book:- Become a genius. Page no. 38, 39, 40, 41 0:9.
- Revise syllabus of Pre Mid-Term (Lesson No. 1 to 3)

Note:- Learn and write (lesson – 1 to lesson – 3) on your rough notebook.

#### SOCIAL SCIENCE

**Plants** 

- Q:1. Mark the different states of India on the political map and paste it in your notebook. Learn states and their capitals.
- Q:2. Make two useful things using waste material, showing the process of recycling.
- Make a model of Globe using old newspapers. Q:3.
- O:4. Write down the different types of fruits grown in different states of India in tabular form in scrapbook.
- Q:5. Paste pictures of important cities of India on scrapbook and write a few lines on each of them.

#### **COMPUTER**

- Q:1. Do book exercise of lesson-4 (UNDERSTANDING WINDOWS 10) on page no. 44 - Sec-A [A, B and C] and page no. 45 - Sec-B [A].
- Draw well labelled diagram of Tux Paint Window. Q:2.
- Q:3. Who is the founder of Internet and Google?
- Who is the founder of Micro software? Q:4.
- Write full form of computer, USB, UPS and CPU. O:5.
- Do activity section of lesson 4 on page no. 47. Q:6.

Note:- Do work on computer notebook except book exercises.

Write 10 pages of alphabets in your notebook and learn these alphabets for test after vacations.

#### ART & CRAFT

Make any decorative item using newspaper. Q:1.

Note:- Learn Pre Mid-Term syllabus of all subjects.

Enjoy your holidays and have fun.